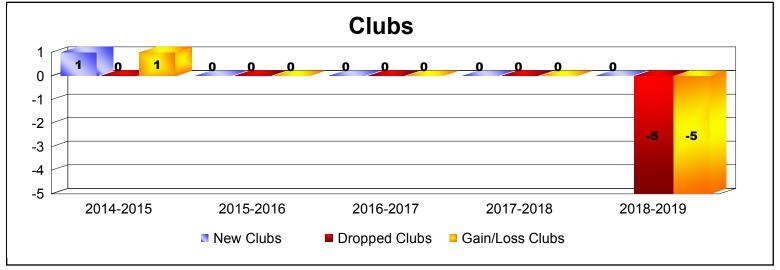
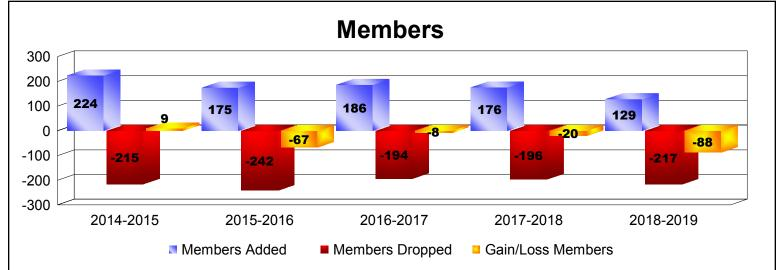
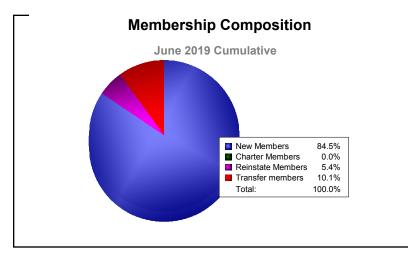
District 32 C

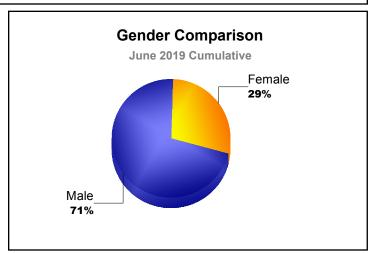
As of June 2019 Cumulative

Year	New Clubs	Dropped Clubs	Gain/ Loss Clubs	New Members	Charter Members	Reinstate Members	Transfer Members	Total Member Added	Total Members Dropped	Gain/ Loss Members
2014-2015	1	0	1	173	30	6	15	224	-215	9
2015-2016	0	0	0	155	1	3	16	175	-242	-67
2016-2017	0	0	0	151	7	17	11	186	-194	-8
2017-2018	0	0	0	151	0	8	17	176	-196	-20
2018-2019	0	-5	-5	109	0	7	13	129	-217	-88
Average	0	-1	-1	148	8	8	14	178	-213	-35









MBR0065 Page 1 of 1 10/3/2019 3:10:44PM